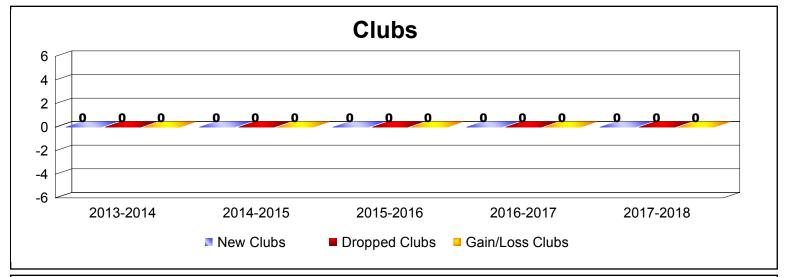
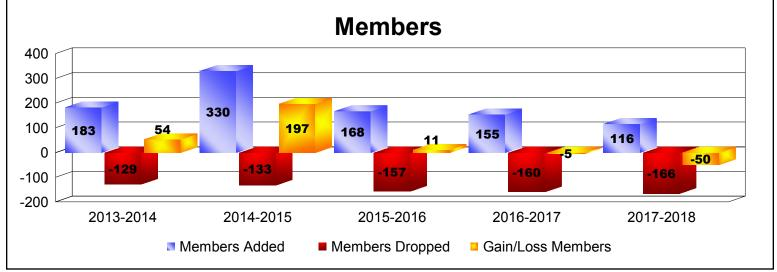
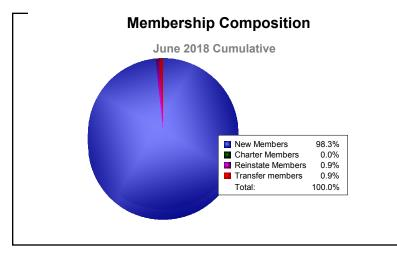
District 332 E

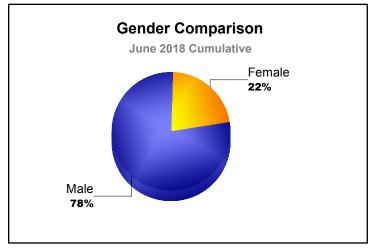
As of June 2018 Cumulative

Year	New Clubs	Dropped Clubs	Gain/ Loss Clubs	New Members	Charter Members	Reinstate Members	Transfer Members	Total Member Added	Total Members Dropped	Gain/ Loss Members
2013-2014	0	0	0	179	0	3	1	183	-129	54
2014-2015	0	0	0	327	0	3	0	330	-133	197
2015-2016	0	0	0	166	0	0	2	168	-157	11
2016-2017	0	0	0	151	0	3	1	155	-160	-5
2017-2018	0	0	0	114	0	1	1	116	-166	-50
Average	0	0	0	187	0	2	1	190	-149	41









MBR0065 Page 1 of 1 8/27/2018 9:23:42AM